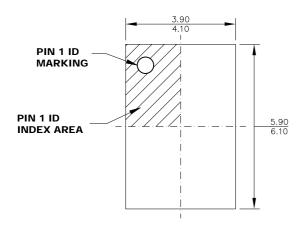
PACKAGE OUTLINE DRAWING FOR 20L QFN (4X6MM) MF-PO-D-0203 revision 0.0



2.65 PIN 1 ID SEE DETAIL A

0.50 SEE DETAIL A

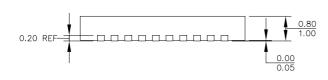
0.50 SEE DETAIL A

0.50 SEE DETAIL A

0.35 S.25

TOP VIEW

BOTTOM VIEW



PIN 1 ID OPTION A 0.30x45° TYP.

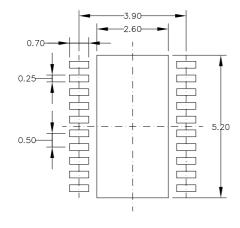
PIN 1 ID OPTION B R0.25 TYP.





SIDE VIEW

DETAIL A



NOTE:

- 1) ALL DIMENSIONS ARE IN MILLIMETERS.
- 2) EXPOSED PADDLE SIZE DOES NOT INCLUDE MOLD FLASH.
- 3) LEAD COPLANARITY SHALL BE 0.10 MILLIMETERS MAX.
- 4) JEDEC REFERENCE IS MO-220, VARIATION VJJE-1.
- 5) DRAWING IS NOT TO SCALE.

RECOMMENDED LAND PATTERN